

VI Bank Lending Survey in CESEE Autumn 2015

Luca Gattini

Vienna Initiative Full Forum 18th November 2015



Agenda

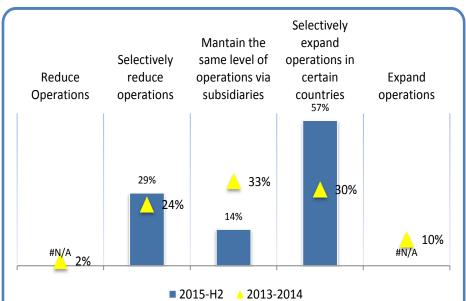
- Groups' level strategies, positioning and assessment of the regional markets
- Lending conditions landscape overall region
- Conclusions key findings



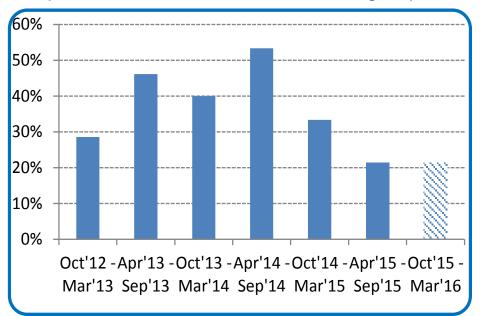
Commitment to the region persists and increased polarisation on expansion/reduction of operations

- Selective/discriminating approach an increasing number of Groups (almost 60%) signal selective expansion, while a persistent number of Groups reports intentions to reduce operations
- Aggregate CESEE remains a still profitable strategy with roughly 80% of the Groups indicating returns at least as high as Group average

Groups' intensions on aggregate operations in CESEE



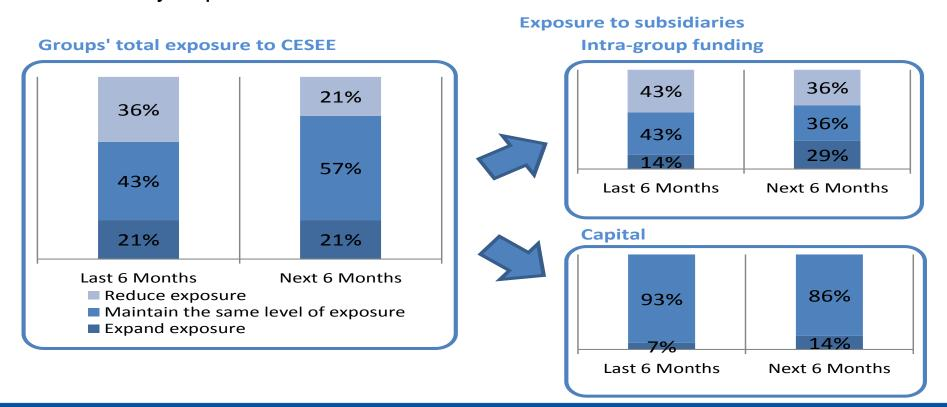
ROA of your CESEE operations - % of responses with ROA lower of overall group ROA





Group: exposure to CESEE in a nutshell

- The trend in aggregate cross border exposures has been negative
- Little more than 1/3 of Groups still signals reductions in exposure
 - Only intra-group transfers continued to decrease in net terms
- The general speed of decreases have been decelerating and it is tentatively expected to level off

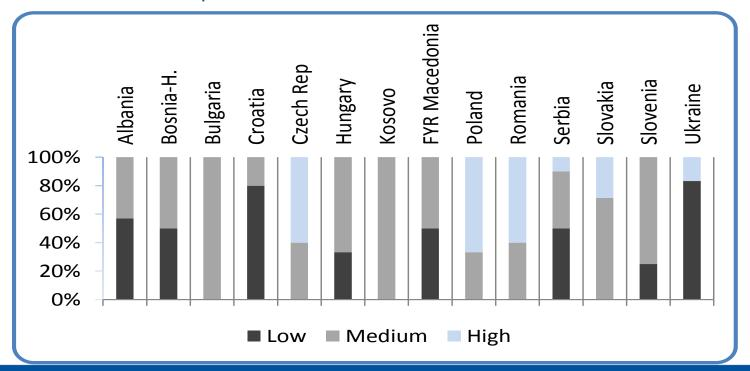




Groups: market satisfaction varies across countries...

- Not all players satisfied with their positioning in each single market
- Differences in perceived market potential still low potential signaled in Albania, Bosnia-Herzegovina, Croatia, FYR Macedonia, Hungary, Serbia, Ukraine, and marginally in Slovenia

Assessed market potential





...however markets seem to be on a different phase of transition

- Ukraine, Croatia, Albania, Bosnia-Herzegovina and Hungary seem to have been transitioning to lower prospects/market potential
- Poland, Slovakia, Czech Republic, Romania and partially Bulgaria stable

Transition matrix – changes in low market potential benchmarked against current levels of low ,market potential



Changes in low market potential - Mar. '13 minus Sept. 2015



Agenda

- Groups' level strategies, positioning and assessment of the regional markets
- Lending conditions landscape overall region
- Conclusions key findings

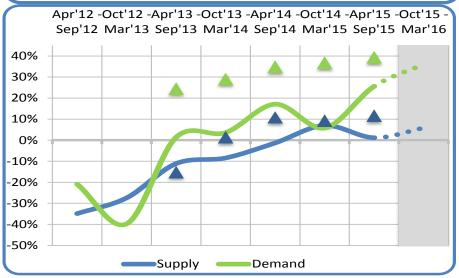


Subsidiaries — constraints for lending

- Demand has been more robust than an easing in supply conditions:
 - Past 6M: supply basically neutral, while demand was positive (rather in line with expectations)
 - Next 6M: demand expected to increase further, supply to mildly ease
 - Comparing past expectations versus actual: banks get improvements

Demand and supply conditions; net percentages positive figures refer to increasing (easing) demand (supply)

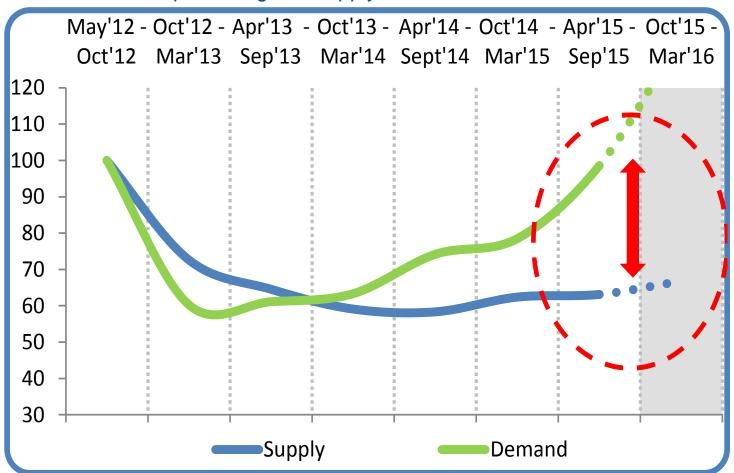






Cumulated demand and supply dynamics – increasing GAP

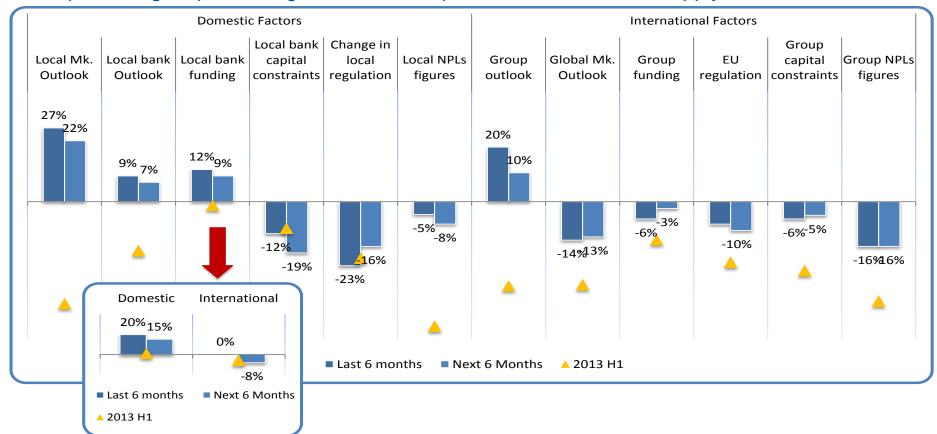
Cumulated net percentages - supply and demand





Subsidiaries – credit quality, capital constraints and regulation (domestic and international) remain the main drag on supply conditions

Net percentages; positive figures indicate a positive contribution to supply conditions





Subsidiaries – factors affecting demand

 Demand strengthening across the board - inventories and working capital, debt restructuring, HH consumption driven demand as previously detected – on top fixed investments and housing market prospects started to exert a positive role

Supply-Demand and gaps for segments

- Supply still subdued for SMEs, large corp. and housing purchases
 - However, taking into account demand conditions for loans, SMEs are heavily constrained generating a persistent gap

Terms and conditions on loan supply

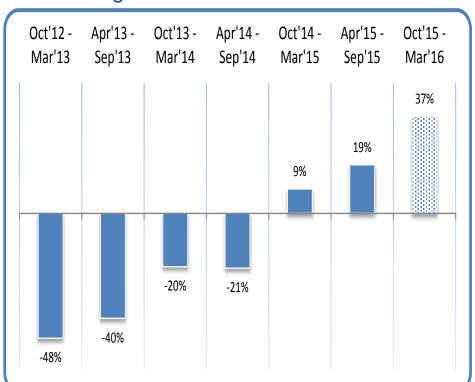
- SMEs are seriously constrained score low in any dimension
 - Particularly looking at collateral requirements and maturity extensions



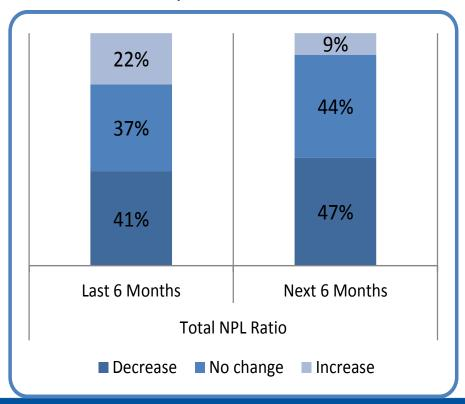
European Investment Bank Subsidiaries — NPLs / Credit quality

- NPL ratios reached a turning point and started to be perceived on a mildly decreasing trend in net terms. However the stock of NPLs is still very high and perceived as a fundamental obstacle to new origination
- All in all, NPLs still increased for roughly 20% of banks over the last 6 months (down from a 60% in early 2013)

Net percentages – negative figures indicate an increasing NPLs ratio



NPL ratio – responses as % of total





Agenda

- Groups' level strategies, positioning and assessment of the regional markets
- Lending conditions landscape overall region
- Conclusions key findings



Key results

- Group level restructuring continues and deleveraging still expected but more limited than in the past
- Selective/discriminating approach to the region an increasing number of Groups signal selective expansion, while a persistent number of Groups reports intentions to selectively reduce operations
- Substantial revisions to market prospects/potential continue



Key results

- Demand conditions were in positive territory whilst supply still lagging behind generating a persistent gap
- Capital constraints, credit quality and regulation (both domestic and international) remain key a impediment to supply with being among the most constrained
- NPLs stocks remain very high and a drag on banking activity/performance – regional NPLs ratios started to trend downward for an increasing and significant number of banks – however this is differentiated across countries



Thank you

For further details on the survey and its results contact:

Luca Gattini: <u>I.gattini @eib.org</u>
Debora Revoltella: d.revoltella @eib.org

http://www.bei.org/